GTPC-8-12 series

8W Single Output Switching Constant Voltage Power Supply





■ Features:

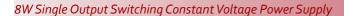
- Constant voltage design
- European AC input
- Protections: Short circuit / Overload
- Cooling by free air convection
- Isolation class II



ELECTRICAL SPECIFICATION

MODEL	GTPC-8-12			
OUTPUT				
DC Voltage	12V			
Rated Current	0.67A			
Rated Power	8.04W			
Voltage Tolerance [3]	± 5%			
Ripple & Noise (max.) [2]	600mV _{P-P}			
Setup time	2000ms			
INPUT				
Voltage Range	180 ÷ 264VAC			
Frequency Range	47 ÷ 63Hz			
Efficiency (typ.)	77.3%			
AC current (typ.)	0.055A / 230VAC			
Power Factor	PF > 0.8 / 230VAC at full load			
No load power consumption (typ.)	< 0.3W			
Inrush current (max.)	130A / 230VAC(25°C)			
PROTECTIONS				
	Range: 110 ÷ 150% rated current			
Overload	Type: hiccup mode, auto-recovery.			
Short circuit	Type: shut of output voltage (I_{SC} = 0.4A), recovers automatically after fault condition is removed.			
WORKING ENVIRONMENT				
Working Temperature	-25°C ÷ 50°C			
Working Humidity	20 ÷ 95% RH non-condensing			
Storage Temperature and Humidity	-40°C ÷ 80°C, 10 ÷ 95% RH non-condensing			

GTPC-8-12 series



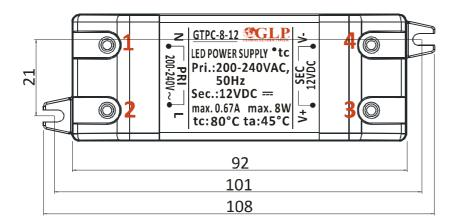


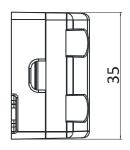
SAFETY AND EMC REGULATIONS			
Safety Standards	Compliance to EN 61347-1, EN 61347-2-13		
Withstand Voltage	I-P/O-P: 3.75kVAC		
Isolation Resistance	I-P/O-P:100MΩ/500VDC/25°C/70%		
EMC Emission	Compliance to EN 55015		
EMC Immunity	Compliance to EN 61547; IEC 61000-4-2, -3, -4, -5, -6, -8, -11		
Harmonic Current	Compliance z EN61000-3-3; EN61000-3-2		
OTHERS			
Dimensions	108 x 35 x 21.5mm (L x W x H)		
Weight and Packing	0.05kg; 100pcs./box; box weight and dimensions: 6kg; 28 x 24.5 x 21.5cm		
1. All parameters NOT specially mentioned are measured at 230VAC input, rated land and 25°C of ambient temperature			

- $2. \textit{ Ripple \& noise are measured at 20MHz of bandwidth by using a 12" twisted pair-wire terminated with a 0.1 \mu F i 47 \mu F parallel capacitor.}$
- 3. Tolerance incudes set up tolerance, line regulation and load regulation.
 4. Power supply is considered as a component that will be operated in combination with final equipment. Since EMC performance will be affected by the complete installation, the final equipment must be re-qualify to comply with EMC Directives.

MECHANICAL SPECIFICATION







PIN ASSIGNMENT					
No.	Assignment	No.	Assignment		
1	Input: AC/N	3	Output: U _{OUT} +		
2	Input: AC/L	4	Output: U _{ouт} -		